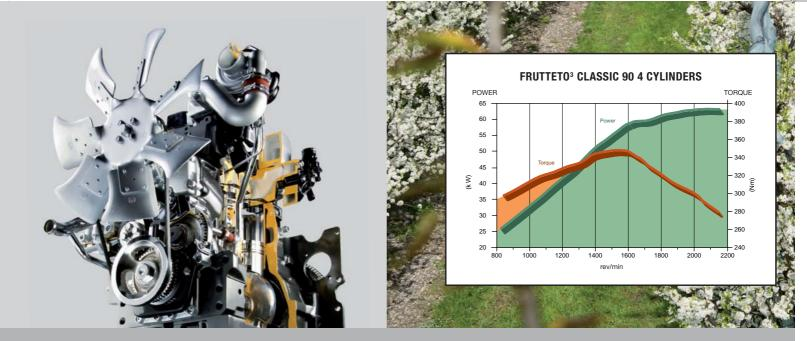
(1,1) -1- 308.8362.3.1_Frutteto3_Classic_60-90_EN.indd 09/09/09 10:42



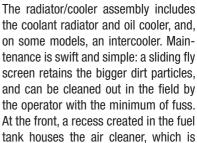
SDF TIER III engines: guaranteed reliable and durable

Frutteto³ Classic models are equipped with SDF 1000 series TIER III engines in 3 and 4 cylinder versions, turbo or turbo/intercooled, with electronic governor. These tough, willing and reliable engines are designed to carry on working tirelessly for thousands of hours, with low running costs and extremely limited maintenance. electronic control unit, optimizing performance and fuel consumption. And with cruise control, the operator can save a given engine speed at the touch of a button on the console, which the ECU will then hold steady under changing load conditions, for a steadier and more uniform work rate.



Another unique feature is the exclusive SDF fuel injection system, which uses an individual injection pump for each cylinder and is significantly more advanced than systems using rotary pumps. The SDF system guarantees a particularly high operating pressure (1400 bar) and instantaneous injection, which is governed by a load-responsive















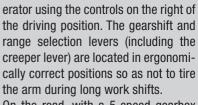


Multi-purpose transmission: built to last and easy to use

A particularly effective mechanical transmission offers a number of appropriately scaled ratios sufficient to guarantee that the operator can always get the very best from the machine and rely on maximum efficiency. The transmission is designed and engineered around a 5-speed synchromesh gearbox coupled to a hydraulically actuated single disc dry clutch.

30+15 speeds.

trenching applications.



On the road, with a 5-speed gearbox and top speed of 40 km/h, transit and transport duties will always be short and sweet. Naturally enough, a machine of this standard has active and passive safety systems second to none: all-wheel braking with oil-immersed disc assemblies all round, and a solidly constructed roll bar designed specifically for both 3 and 4 cylinder versions.



Speed in km/h

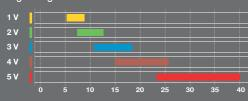
Creeper range

1 SR	
2 SR	
3 SR	
4 SR	
5 SR	

Low range

1 M				
2 M				
3 M				
4 M				
5 M				
			4	

High range



(4,1) -1- 308.8362.3.1_Frutteto3_Classic_60-90_EN.indd 09/09/09 10:42

Turning on a dime

Intelligent axle design and an optimized stance, with carefully selected front end frame geometry and hood contours, all combine to guarantee a steering angle of 60°. Manoeuvrability is second to none, with the steering made easy to handle by a dedicated hydraulic system that renders the action consistently light and responsive under all conditions.

To achieve maximum versatility in all specialist applications, Frutteto³ Classic models have a rear power take-off with both standard 540-1000 rpm and 540 Eco speeds, capable of delivering full power with maximum reliability when cropspraying, or saving fuel when vine shoot cutters or inter-row cultivators are in use.

There is also ground speed P.T.O., for use with drive-axle trailers on steep slopes.

And more besides...: the concept of versatility and strength in the Frutteto3 Classic range extends similarly to applications where the implement lift and auxiliary spool valves are used. Hydraulic systems are equipped with high flow pumps designed to generate quick lifting speeds and provide easy control over hydraulically operated and regulated implements. The rear lift has a maximum capacity of 3000 kg - among the highest of its class - so that even the heaviest of orchard and vineyard implements can be handled without difficulty.

Further hydraulic system options include two or three double acting spool valves and a 3 point linkage with auto couplers. Also helping to maximize the durability and reliability of the main hydraulic system, moreover, is the fact that the hydrostatic power steering utilizes an independent pump, ensuring a light and fluid steering action, and com-



plete functionality even at low running speeds.



A roomy and comfortable driving position

Designed in keeping with the very latest space, style and comfort criteria, the driving position of Frutteto³ Classic models is uncluttered and, with pendant-style pedals and adjustable steering wheel, conducive to correct posture at the wheel. Special transparent polycarbonate deflectors shield the driver from dirt and noise, while providing a clear view of the front wheels.

The driving position is spacious and comfortable, with shift levers located to the right of the seat so that the operator can safely mount and dismount unhindered.



P.T.O. and hydraulic system: versatility and multi-capability

Frutteto3 Classic 60-80-90.

High productivity at low cost

(2,1) -2- 308.8362.3.1_Frutteto3_Classic_60-90_EN.indd 09/09/09 10:43

TECHNICAL DATA		FRUTTETO ³ Classic 60	FRUTTETO ³ Classic 80	FRUTTETO ³ Classic 90			
	Version	4WD	4WD	4WD			
ENGINE		SDF 1000.3 WT TIER III	SDF 1000.3 WTI TIER III	SDF 1000.4 WTI TIER III			
Cylinders/Displacement	no./cm ³	3/3000	3/3000	4/4000			
Aspiration		Turbo	Turbo Intercooler	Turbo Intercooler			
PMax. homologated power (2000/25/CE)	HP/kW	62/46	82/60	85/63			
Nominal engine speed	rpm	2200	2200	2200			
Max. torque	Nm	240	310	345			
Max. torque engine speed	rpm	1600	1600	1600			
Cooling			liquid-oil				
Engine control			electronic				
Air cleaner		dry with safety cartridge and dust ejector					
Silencer underhood		with lateral exhaust under platform					
Fuel tank capacity	litres	50					
Silencer underhood	litres	with lateral exhaust under platform					

DIMENSIONS AND WEIGHTS (with rear tyres)		360/70R24	380/70R24	380/70R24
Max. length without link arms	mm	3186	3208	3338
Min max. width	mm	1443-2012	1478-1988	1478-1988
Max. height at safety frame	mm	2228	2250	2380
Max. height at engine hood	mm	1138	1138	1138
Max. height at steering wheel	mm	1148	1148	1148
Ground clearance	mm	225	225	225
Wheelbase	mm	1990	1990	2120
Front track min max.	mm	1165-1442	1165-1442	1165-1442
Rear track min max.	mm	1083-1652	1058-1608	1058-1608
Minimum steering radius without braking	mm	3900	3900	4000
Weight with cab	kg	2250	2400	2600

TRANSMISSION	
Gearbox clutch	mechanically operated
Mechanical gearbox, 5 synchronised gears,	
2 gear ranges with underdrive	20 FWD + 10 REV
(Min. speed: 1.33 km/h)	
Mechanical gearbox, 5 syncronised gears,	
2 gear ranges with underdrive and creeper	30 FWD + 15 REV
(Min. speed: 0.21 km/h)	
Max. speed km/h	40
Shuttle	mechanical, synchronised
Rear differential lock	mechanically operated
Lubrication	forced
BRAKES AND STEERING	
Braking system	all wheel braking, oil-immersed discs on all 4 wheels,
Diaking system	hydrostatically operated
Parking brake	independent
Trailer braking	hydraulic braking valve
Hydrostatic steering	independent pump
Steering angle	55°

Drive and differential engagement		mechanically operated
Front differential lock		mechanically operated
REAR P.T.O.		
Clutch		dry, independent operated
	rpm	540-540 ECON
Speed	rpm	540-540 ECON-1000
	rpm	540-540 ECON + synchro
Operation		mechanical, independent
HYDRAULIC LIFT		· •
Rear power lift		mechanical
Maximum lifting capacity	kg	3000
Pump delivery	l/min.	45
Auxiliary hydraulic control valves	no. ways	4/6
3 point linkage		fixed hitching balls
(link arms and top link)		automatic hitching
RH link arm and stabilisers		mechanical
DRIVING POSITION		
Gear levers		lateral
Dena		fixed
Rops		folding
Instruments		analog with Check-Panel
Driver's seat		mechanical adjustment with safety belt

	30 FWD + 15 REV GEARBOX WITH UNDERDRIVE AND CREEPER - SPEED IN KM/H AT ENGINE SPEED 0F 2200 RPM WITH 380/70 R 24 REAR TYRES													
1 SR min	2 SR min	3 SR min	4 SR min	5 SR min	1 M min	2 M min	3 M min	4 M min	5 M min	1 V min	2 V min	3 V min	4 V min	5 V min
0,21	0,31	0,43	0,60	0,84	1,33	1,91	2,73	3,82	5,32	7,35	10,51	15,06	21,04	29,27
1 SR	2 SR	3 SR	4 SR	5 SR	1 M	2 M	3 M	4 M	5 M	1 V	2 V	3 V	4 V	5 V
0,27	0,36	0,52	0,73	1,02	1,62	2,31	3,32	4,64	6,45	8,93	12,75	18,28	25,54	35,53
								40,00*						

P

Ε

Rely on us.

S

ł

The above specifications refe	to tractors with all	l available equipment. Fo	or standard equipment and options,

PLAAS. SPEED EFFECTIVE. PLAASE NOTE: REVERSE SPEEDS ARE SLIGHTLY LOWER THAN THE CORRESPONDING FORWARD SPEEDS WITH THE 30+15 GEARBOX, REVERSE SPEED ARE SLIGHTLY LOWER THAN THE CORRESPONDING FORWARD SPEEDS WITHOUT UNDERDRIVE.

We recommend the use of SDF Lubric

וור

32.3.1 - 09/09 - CFV I.P.

Published by the Marketing Dept. - Cod. 308.8362.3.1 - 09/09 - CFV

Company with Quality System Certified in compliance with ISO 9001:2000

nts and C

SAME DEUTZ-FAHR GROUP S.p.A. _ Viale Cassani, 14 _ 24047 _ Treviglio (BG) _ Italy _ Ph: +39 0363 4211 _ www.samedeutz-fahr.com SAME DEUTZ-FAHR U.K. LTD. _ Barby Lane, Barby, Nr Rugby _ CV23 8TD _ WARWICKSHIRE _ UK _ www.same-tractors.com

refer to the current price list and ask your local dealer for details.

DEALER CONTACT

SAME DEUTZ-FAHR

Frutteto³ Classic 60 80 90



www.same-tractors.com



With the addition of Frutteto³ Classic models, the SAME product range now includes a family of "no frills" specialist tractors, featuring a new one-piece hood, SDF TIER III engine, low driving position, short wheelbase, superior handling and incomparable manoeuvrability.

Designed in response to the demand from the agricultural industry for simple, practical and functional machines, Frutteto³ Classic tractors will take on specialist cultivation tasks using every kind of implement.

They are also ideal for fruit growing and market gardening concerns with low levels of mechanization or small acreages, where machines of this horsepower and category are able to deliver a quick ROI.

The Frutteto³ Classic undoubtedly offers the best package for users wanting a specialist tractor and looking to keep their running costs down.